

# **Dawn Series**

Models #40S-IP & 40S-SP

#### **FEATURES:**

- 141 CFM Variable Speed Blower
- High-Efficiency Heat Exchanger
- Large Anti-Reflective Glass
- Invisimesh Screen Barrier
- Ceramic Burner & Log Set
- Easy Access To Controls

DS DECADE \* WARRANTY

## **KEY SPECIFICATIONS:**

- Burns LP or Natural Gas
- 41,000 BTU Max Input
- 50% Gas Turndown
- 4" Direct Vent Exhaust
- IPI or SP (Millivolt) Units
- Heats Up To 2,000 sq. ft.

SAFETY TESTED TO ANSI & CSA STANDARDS



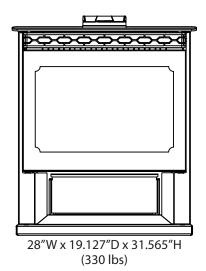
P4 Efficiency: 76.6%

Steady State Efficiency: LP 82.2% | NG 81%

### **DAWN SERIES GAS STOVES**

Part #	Description	
DS40S-IP	Dawn Series Intermittent Pilot Stove	
• Stove is prepped for Natural Gas. Includes: Remote / Thermostat control and stove pipe adapter (Fits: Selkirk, DuraVent, and ICC Direct Vent pipe). LP conversion kit sold separately.		
50IP-LPCK	LP Conversion Kit For DS40S-IP Stove Only	
WIFI-DK	Proflame 2 WIFI Dongle Kit (Allows control of stove from app on iOS & Android devices)	

Part #	Description
DS40S-SP	Dawn Series Standing Pilot (Millivolt) Stove
• Stove is prepped for Natural Gas. Includes LP conversion kit and stove pipe adapter (Fits: Selkirk, DuraVent, and ICC Direct Vent pipe)	



#### **OPTIONAL ACCESSORIES**

#### FOR STANDING PILOT STOVES ONLY

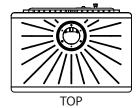
Part #	Description
HHR-TSTAT	DS Hand Held Wireless Remote / Thermostat

Part #	Description
WMW-TSTAT	DS Wall Mounted Wireless Thermostat

Part #	Description
TH1110D	Honeywell Non-Programmable Thermostat

Part #	Description
TH4110U2005/U	Honeywell Programmable Thermostat

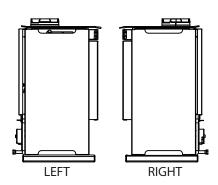
# BACK



#### **CLEARANCE TO COMBUSTIBLES**

Rear	3" (76 mm)
Side	4" (102 mm)
Corner	3" (76 mm)
Top To Ceiling or Mantel	36.5" (927 mm)

- Must be installed on a real wood or non-combustible surface extending the entire width and depth of the Dawn Gas Stove. When installing on carpet or linoleum surfaces a hearth pad must be used.
- \* See owner's manual for comprehensive product and installation details.



For over 45 years, DS Stoves has provided exceptional heating and cooking solutions. Now, we're ushering in the rise of Quality & Performance in Gas Heating with the Dawn Series stove. This model boasts a fresh design, reliable heat, and a robust warranty. With over 40,000 BTUs, a high-efficiency heat exchanger, IPI and SP models, it offers unparalleled performance. Built by master craftsman in Lancaster, Pennsylvania, this stove is the epitome of quality, warmth, and light for every home.

- ANSI Z21.88-2019/CSA 2.33-2019, Vented Gas Fireplace Heaters
- CSA 2.17 2017, Gas-Fired Appliances for Use at High Altitudes
- CSA P.4.1-2017, Canada EnerGuide Efficiency Rating